



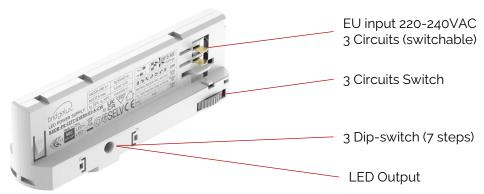


Bridgelux® PallasTrack-N Single Channel 12W (Non-Dim) Brick Driver

Product Data Sheet DS1201

Product Feature Map

Bridgelux PallasTrack-N (Non-Dim) Single Channel 12W Driver provides dynamic constant current output for LED modules and arrays. This driver provides easy-to-adjust Dip-Switches configurable output current and allows for simple integration of Bridgelux's and all major brands White Arrays and Linear modules. Please visit www.bridgelux.com for more information.



Product Nomenclature

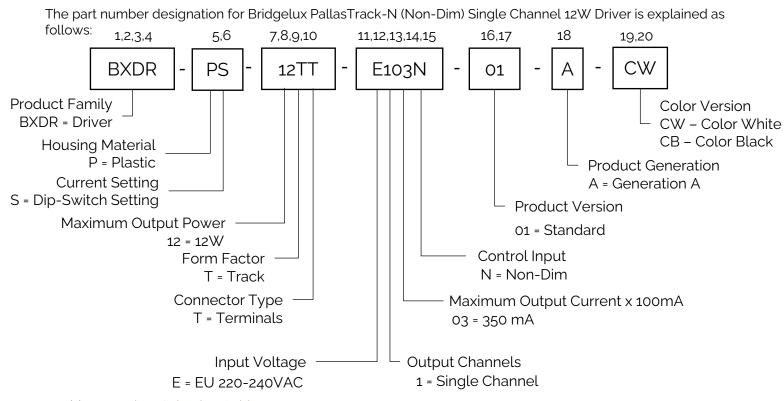


Table 1: Product Selection Guide

| Part Number | Configuration |
|----------------------------|---------------------------------------|
| BXDR-PS-12TT-E103N-01-A-CW | 12W PallasTrack-N driver, white color |
| BXDR-PS-12TT-E103N-01-A-CB | 12W PallasTrack-N driver, white black |

Electrical Characteristics

Table 2: Input Electrical Characteristics

| Parameter | Unit | Specification |
|-----------------------------------|------|---|
| Nominal voltage | V | 220 – 240 |
| Nominal frequency | Hz | 50 / 60 |
| AC voltage range | V | 176 – 264 |
| DC voltage range | V | 176 – 280 |
| Nominal current | А | 0.12 |
| Power factor (Full load) | | ≥ 0.9 |
| THD (Full load) | % | ≤ 10 |
| Efficiency (Full load) | % | ≥ 82 |
| NO load | W | ≤ 0.5W |
| Protection class | | II |
| Inrush current(Cold start) | A pk | < 2.12 (th = 31.9 µs) |
| Max. units per circuit breaker | | B10: 66; B16: 106; B20: 133; C10: 66; C16: 106; C25: 133 |

Table 3: Output Electrical Characteristics

| Parameter | Unit | | | | Specif | ication | | | |
|-------------------------------|------|--|-------------------------------|-------|--------|---------|-------|-------|---|
| Nominal voltage range | V | 9-42V | 9-42V | 9-42V | 9-42V | 9-42V | 9-42V | 9-42V | - |
| Maximum voltage(Open Circuit) | Vdc | | ≤ 50 | | | | | | |
| Nominal current | mA | 120 | 120 150 180 200 250 300 350 - | | | | | | |
| Current accuracy | % | +/- 9% (120 - 200mA) +/- 7% (250 - 350mA) | | | | | | | |
| Current ripple LF < 200Hz | % | ≤ 5 | | | | | | | |
| Pst LM | | ≤1 | | | | | | | |
| SVM | | ≤ 0.4 | | | | | | | |
| Maximum power | W | 12 | | | | | | | |
| Galvanic isolation: | | SELV | | | | | | | |

Electrical Characteristics

Figure 1: Typical Operating Window

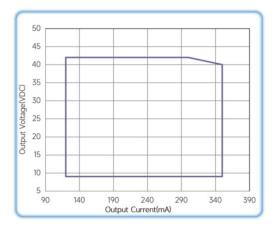


Figure 3: Typical Efficiency vs. Load

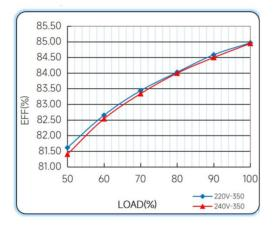


Figure 5: Est. Lifetime vs. Case Temperature

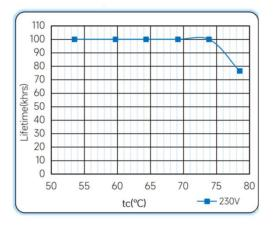


Figure 2: Typical THD vs. Load

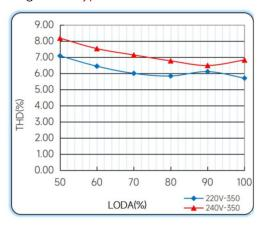
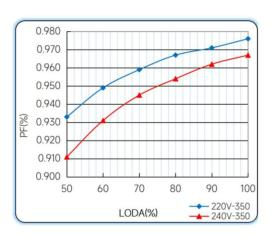


Figure 4: Typical Power Factor vs Load

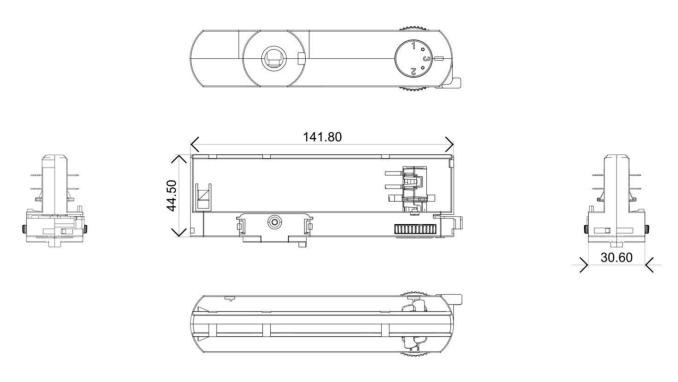


Mechanical Characteristics

Table 4: Product Selection Guide

| Characteristics | Specification |
|---------------------|--|
| Dimensions | 141.8 mm (L) x 30.6 mm (W) x 44.5 mm (H) |
| Enclosure Materials | PC Plastic |
| Weight | 90.0 g |
| Ingress Protection | IP20 |

Figure 6: Mechanical Drawing

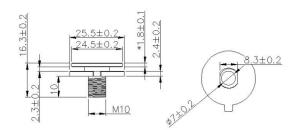


Notes for Figure 6:

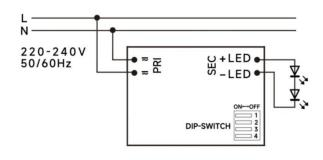
- 1. Drawing dimensions are in millimeters
- 2. Unless otherwise specified, all linear tolerances are +/-1.0mm.

Track Compatibility Nordic Aluminum (Global Trac Pro / Global Trac Pulse) Stucchi (OneTrack, 3 Circuit Track)

Suitable Nipples: Typical M10x8



Wiring Diagram



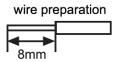


Table 5: Wiring

| | SEC | |
|--------|---------------------|-----------------------------|
| Output | Cable cross-section | 0.5 - 1.5 mm² / AWG 20 - 15 |
| Output | Stripping | 8 – 9 mm |

Notes for Table 5:

- 1. Hot plug-in or secondary switching of LEDs is not permitted and may cause a very high current to the LEDs.
- 2. Unless otherwise specified, all linear tolerances are +/-1.0mm

DIP-switch operation instructions & operating window

Table 6: Dip-switch operation instructions & operating window

| Dip-switch setting | | | | | |
|--------------------|-----|-----|---------|--------|--|
| 1 | 2 | 3 | U_out | lout | |
| OFF | OFF | OFF | 9-42V | 120 mA | |
| ON | OFF | OFF | 9-42V | 150 mA | |
| OFF | ON | OFF | 9-42V | 180 mA | |
| ON | ON | OFF | 9-42V | 200 mA | |
| OFF | OFF | ON | 9-42V | 250 mA | |
| OFF | ON | ON | 9-42V | 300 mA | |
| ON | ON | ON | 9-40V | 350 mA | |

Environmental and Regulatory Standards

Table 7: Environmental Conditions

| Parameter | Specification |
|--|---|
| Ambient Operating Temperature | -20°C to + 35°C |
| Max. Case Temperature Tc | +70°C (max) |
| Max. Case Temperature (In fault condition) | +110°C |
| Humidity Rating | Maximum 90% Relative Humidity, non condensing |
| Storage Temperature | -20°C to + 60°C |
| Expected Lifetime | 50,000 hours (Tc < 70°C) |

Table 8: Regulatory Approvals and Compliance

| Specification | Value | Condition |
|--|--|--|
| Conducted and Radiated EMI | EN 55015:2019+A11:2020 (CISPR 15:2018) | |
| Harmonic Current Emissions | EN IEC 61000-3-2:2019+A1:2021 | |
| Voltage Fluctuations & Flicker | IEC 61000-3- 3:2013+A1:2019+A2:2021 | |
| ESD (Electrostatic Discharge) | IEC 61547:2009 Section 5.2 Test des.: IEC 61000-4-2:2009 | ± 4 kV contact discharge, ± 8 kV air discharge, Performance criteria.: B |
| Radiated Electromagnetic Field Immunity | IEC 61547:2009 Section 5.3 Test des.: IEC 61000-4-3:2020 | 80-1000MHz.,3V/m,1kHz 80%AM(sine wave), modulated at distance of 3 meters |
| Electrical Fast Transient | IEC 61547:2009 Section 5.5 Test des.: IEC 61000-4-4:2012 | ±1KV, 5kHz repetition frequency. |
| Surge | IEC 61547 Section 5.7 Test des.: IEC 61000-4- 5:2014+A1:2017 | <25W 0.5KV L-N; >25W 1.0KV L-N; |
| Continuous Conducted Disturbance | IEC 61547:2009 Section 5.6 Test des.: IEC 61000-4-6:2014 | 0.15MHz~80MHz.,3V(r.m.s.) 1kHz , 80%AM |
| Voltage Dips | IEC 61547 Section 5.8, 5.9 Test des.: IEC 61000-4-11:2020 | Voltage reduction 30% Number of periods 10,Performance criteria.: C; Voltage reduction 100% Number of periods 0.5,Performance criteria.: B. |
| Touch Current | EN60598-1 | lower than 0.7 mA, according to EN 60598-1 annex. G and EN 61347-1 annex A |

Regulatory Standards (continued)

Table 9: Safety Agency Approvals

| Specification | Value | Condition |
|------------------|---|--|
| ENEC / CE / UKCA | EN 61347-1:2015, AMD1:2017 EN 61347-2-13:2014 AM <d1:2016< td=""><td>*ENEC Certification pending</td></d1:2016<> | *ENEC Certification pending |
| Glow wire test | EN 61347-1:2015 | Passed with increased temperature at 650°C |



Protection

Table 10: Protection

| Parameters | Specification |
|--------------------------|----------------------------------|
| Over Load Protection | 103% - 120% Yes / Auto Resume |
| Over Voltage Protection | > 50Vdc Yes / Auto Resume |
| Short Circuit Protection | Yes / Auto Resume |

Packaging

Table 11: Packaging Box Configuration - BXDR-PS-12TT-E103N-01-A-xx

| Parameters | Specification |
|------------------|--------------------|
| Driver quantity | 90 pcs |
| Outer dimensions | 385 X 285 X 225 mm |
| Weight | 10.0 kg |

Design Resources

Application Notes

Please contact your Bridgelux sales representative for assistance on obtaining application support when designing with the Bridgelux PallasTrack-N Single Channel Driver. For a list of available resources, visit www.bridgelux.com.

Precautions

CAUTION: PRODUCT HANDLING

Handle the PallasTrack-N Single Channel Driver with care to prevent any damage from mechanical shock It is recommended to handle this driver in a static-free environment

Do not open or disassemble the product

To maintain product warranty, the installer is responsible for ensuring that the driver's operating conditions do not exceed the maximum conditions stated within this data sheet

CAUTION: PRODUCT INSTALLATION

Incorrect installation of the PallasTrack-N Single Channel Driver can cause irreparable damage to the driver, connected LEDs.

Pay attention when connecting the LED load and observe the correct polarity of the output terminals as specified in this data sheet and on the driver label.

CAUTION: ELECTRIC SHOCK

Be aware of the possibility of an electric shock hazard which can result in serious injury or death. Disconnect power before servicing or installing this device.

Disclaimers

MINOR PRODUCT CHANGE POLICY

The rigorous qualification testing on products offered by Bridgelux provides performance assurance. Slight cosmetic changes that do not affect form, fit, or function may occur as Bridgelux continues product optimization.

About Bridgelux: Bridging Light and Life™

At Bridgelux, we help companies, industries and people experience the power and possibility of light. Since 2002, we've designed LED solutions that are high performing, energy efficient, cost effective and easy to integrate. Our focus is on light's impact on human behavior, delivering products that create better environments, experiences and returns—both experiential and financial. And our patented technology drives new platforms for commercial and industrial luminaires.

For more information about the company, please visit bridgelux.com twitter.com/Bridgelux facebook.com/Bridgelux youtube.com/user/Bridgelux linkedin.com/company/bridgelux WeChat ID: BridgeluxInChina



46410 Fremont Blvd Fremont, CA 94538 USA Tel (925) 583-8400 www.bridgelux.com